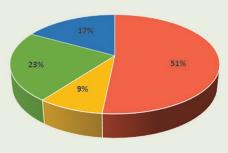
Three Rivers Park District Sustainability Report



Greenhouse Gas Emissions



Percentage of GHG Emissions by Source

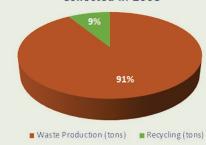


■ Electric-GHG ■ Natural Gas-GHG ■ Propane-GHG ■ Fuel - GHG

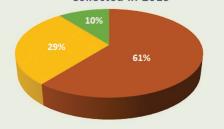
Waste Reduction



Percentage of Waste-Organics-Recycling Collected in 2008

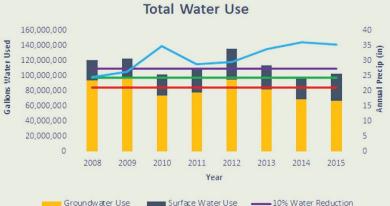


Percentage of Waste-Organics-Recycling Collected in 2015

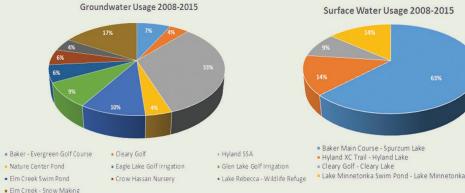


■ Waste Production (tons) ■ Organics Production (tons) ■ Recycling (tons)





- 20% Water Reduction - 30% Water Reduction - Annual Precipitation







System Planning and Development

- 2008 = 71.6 miles of Regional Trails
- 2015 = 140 miles of Regional Trails
- Master Plan updates incorporate sustainable development opportunities



Asset Management

Annual Funding Plan

2017 = \$96,700

2018 = \$97,200

2019 = \$157,000

2020 = \$150,000

Education and Advocacy

- Master Recycling Classes for staff
- Focus on sustainable work practices
- Incorporate public solar education programs
- Advocate for zero-waste events